ANALYSIS OF E-TRUST, PERCEIVED RISK, AND INFORMATION QUALITY INFLUENCES TOWARD CUSTOMER PURCHASING DECISIONS OF SHOPEE

ANALISIS PENGARUH KEPERCAYAAN, PERSEPSI RESIKO, DAN KUALITAS INFORMASI TERHADAP KEPUTUSAN PEMBELIAN PELANGGAN SHOPEE

By: Richardo L.Y. Hongjoyo¹ Maryam Mangantar² Fitty Valdie Arie³

¹²³International Business Administration, Management Department Faculty of Economics and Business Sam Ratulangi University, Manado

> E-mail: <u>Richardohong75@gmail.com</u> <u>mmangantar@unsrat.ac.id</u> <u>3fittyvaldi@unsrat.ac.id</u>

Abstract: Research regarding the influences of trust, information quality and also perceived risk toward purchasing decision needed to be conducted in order to get better understanding about how people in the current era think about something practical, which is by using the e-business platform especially among students who are the objects of the research. Shopee as one of the major powers and also has a big market in Manado now also face the same problem, regarding trust, information quality and also risk. The purpose of this study is to find out the effect of E-Trust, Perceived Risk and Information Quality toward Customer Purchasing Decisions of Shopee, particularly the students who use the platform. This study uses quantitative method and multiple linear regression as data analysis method. The finding of this study shows that independent variables which are Trust, Perceived Risk and Information Quality simultaneously affect the Customer Purchasing Decision. Based on the result, the researcher provided several recommendations which are: the company can provide statistics regarding the customer satisfaction. Next is to provide the customers with guarantee when purchasing goods, such as giving warrantee or special prices when miscommunication happens during the shipping process. The last is company need to make rules for vendors that do cooperation with the platform, the rule is regarding exposure of information.

Keywords: e-trust, perceived risk, information quality, customer purchasing decision

Abstrak: Penelitian mengenai pengaruh kepercayaan, kualitas informasi dan juga persepsi risiko terhadap keputusan pembelian perlu dilakukan untuk mendapatkan pemahaman yang lebih baik tentang bagaimana orang-orang di era saat ini berpikir tentang sesuatu yang praktis, yaitu dengan menggunakan platform e-business khususnya di kalangan mahasiswa. siapa yang menjadi objek penelitian. Shopee sebagai salah satu kekuatan besar dan juga memiliki pasar yang besar di Manado kini juga menghadapi masalah yang sama, mengenai kepercayaan, kualitas informasi dan juga risiko. Tujuan dari penelitian ini adalah untuk mengetahui pengaruh E-Trust, Perceived Risk dan Information Quality terhadap Keputusan Pembelian Pelanggan Shopee, khususnya mahasiswa yang menggunakan platform tersebut. Penelitian ini menggunakan metode kuantitatif dan regresi linier berganda sebagai metode analisis data. Hasil penelitian ini menunjukkan bahwa variabel independen Trust, Perceived Risk dan Information Quality secara simultan berpengaruh terhadap Keputusan Pembelian Pelanggan. Berdasarkan hasil tersebut, peneliti memberikan beberapa rekomendasi yaitu: perusahaan dapat memberikan statistik mengenai kepuasan pelanggan. Selanjutnya memberikan jaminan kepada pelanggan saat melakukan pembelian barang, seperti pemberian garansi atau harga khusus apabila terjadi miskomunikasi selama proses pengiriman. Yang terakhir adalah perusahaan perlu membuat aturan untuk vendor yang melakukan kerjasama dengan platform, aturannya adalah tentang keterbukaan informasi.

Kata Kunci: e-trust, perceived risk, information quality, customer purchasing decision

Research Background

The development of e-commerce in the world or commonly referred to electronic commerce is the distribution, buying, selling, and marketing of goods and services via the internet or computer networks. E-Commerce itself is a process of buying and selling products electronically by consumers and from company to company with a computer as an intermediary for business transactions. Because the internet is a computerized network that is very global in nature, which can be accessed in all parts of the world at unlimited times or in other words online 24 hours a day without limits. All information can be accessed anytime, anywhere and at any time, so that with the sophistication of a computer network called the internet, it is created by entrepreneurs and internet providers to use this land as a means of commercialization, namely to get the maximum profit. Although in this case it can be said to be a cliché, entrepreneurs and providers alike are very creative namely shopping or making transactions in cyberspace, known as internet shopping. Shopping in cyberspace or the internet what is called E-commerce.

Shopee as one of the major powers and also have a big market in Manado now also face the same problem, regarding trust, information quality and also risk. In term of trusts it mostly related with the customers itself, trust of a certain brand or products can only be built only if the provider can achieve sense of satisfaction for the buyers. Information quality also a major force because it can determine the probability of a person to finally purchase goods, while risk talking about the willingness of the specific buyers. It is regarding whether the buyers will still purchase the product regardless of the risks that it may bring within as well. The most important thing in online shopping is the trust between the buyer and the seller. It can be concluded that buyers will be a little hesitant in making transactions online. Buyers require not only trust when transacting online, but also whether the information is relevant or not. Website for online shopping the good news is that it includes guidance on how to conduct business electronically, how to begin using the payment system, and how to fill out the order form. The last thing that buyers need to consider when in the state of having purchasing decision is the risk, perceived risk is inevitable because in the end every product has its flaws sooner or later. The risk of having damaged goods, goods that not according to the advertisement, or have different set of quality are some of the risks that need to be consider by the buyers. The idea of E-commerce does bring sense of ease for people to obtain goods, however because the buyers cannot see or touch the actual goods bring another issue in form of perceived risk within the goods.

Research Objectives

- 1. To identify the influence of E-trust, Perceived Risk and Information Quality toward customer purchase decision on E-commerce simultaneously.
- 2. To identify the influence of E-trust toward customer purchase decision on E-commerce partially.
- 3. To identify the influence of Perceived Risk toward customer purchase decision on E-commerce partially.
- 4. To identify the influence of Information Quality toward customer purchase decision on E-commerce partially.

THEORETICAL FRAMEWORK

Marketing

According to Twin (2021), marketing refers to activities a company undertakes to promote the buying or selling of a product, service, or good. It is one of the primary components of business management and commerce.

Customer Purchasing Decisions

According to Kotler and Armstrong (2008), the purchasing decision is the stage of the decision process where consumers actually make a product purchase.

E-Trust

According to Mowen (2002), the notion of consumer trust is all knowledge possessed by consumers and all conclusions made by consumers regarding their attributes, objects and benefits.

Information Quality

According to Engel, Blackwell, and Miniard (1995), Search can be defined as the motivated activation of knowledge stored in memory or the acquisition of information from the environment.

Perceived Risk

According to Mitchell (1999), Perceived risk is the uncertainty a consumer has when buying items, mostly those that are particularly expensive, for example, cars, houses, and computers.

Previous Research

Jie Gao, Cheng Zhang, Ke Wang, and Sulin Ba (2012) explored a new solution based on the role of unconscious thought. Integrating information processing theory and the unconscious thought theory, the current study examines the different roles of information quantity, information quality and thought mode in consumers' decision satisfaction, in the presence of rich information. The results showed that unconscious thought moderates the relationship between information quality and consumer satisfaction towards their decision making when shopping experience products online, and is thus worthy of special attention in the design of e-commerce websites.

Danu Iswara (2016) aimed to determine: (1) the effect of trust on purchasing decisions on Instagram social media users, (2) the influence of convenience on purchasing decisions on Instagram social media users, (3) the influence of information quality on purchasing decisions on Instagram social media users, (4) the effect of risk perception on purchasing decisions on Instagram social media users, and (5) the influence of trust, convenience, information quality, and risk perception on purchasing decisions on Instagram social media users. This research is a survey research. The population in this study were all consumers who had bought products/goods through Instagram in the city of Yogyakarta. The sampling technique used purposive sampling with a total sample of 200 people. Data collection techniques using a questionnaire that has been tested for validity and reliability. The data analysis technique used is multiple regression. The results show that: (1) there is a positive influence of trust on purchasing decisions on social media users; (3) there is a positive effect of risk perception on purchasing decisions on social media users; (4) there is a negative effect of risk perception on purchasing decisions on social media users; (2) there is not purchasing decisions on social media users; (3) there is a negative effect of risk perception on purchasing decisions on social media users; (4) there is a negative effect of risk perception on purchasing decisions on social media users.

Siska Purnama Manurung and Karel Pins (2016) investigated how big the influence of trust, information quality, and the perceived ease of use on purchasing decision online is. The respondents are people who used the services of Traveloka, a company that provide services and hotel booking air tickets online with a focus on domestic travel in Indonesia. There are 110 respondents in this research who buy airline tickets through Traveloka during June to July 2015. The data is collected through interview, questionnaire, and documentation study. The data is analyzed using linear regression path analysis. The results showed that trust, information quality, and perceived ease of use simultaneously have significant influence on purchasing decisions. Perceived ease of use is variable that influence most strongly among other independent variables in this study. This shows that the perceived ease of use of reservation, search and transaction is being the main driving factor for someone to decide to purchase online in this research.

Conceptual Framework

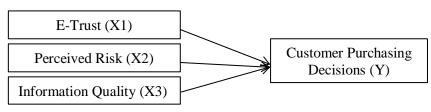


Figure 1. Conceptual Framework Source: Data Processed, 2021

Research Hypothesis:

 H_1 : There is a significant influence on Customer Purchasing Decisions affected by E-trust, Perceived Risk and Information Quality simultaneously.

- H₂ : There is a significant influence on Customer Purchasing Decisions affected by E-trust partially.
- H₃ : There is a significant influence on Customer Purchasing Decisions affected by Perceived Risk partially.
- H₄ : There is a significant influence on Customer Purchasing Decisions affected by Information Quality partially.

RESEARCH METHOD

Research Approach

According to Sugiyono (2015), research methods can be classified according to their function, namely to understand social and physical phenomena both descriptive. The descriptive research method is used in this study to describe the relationship between E-trust (X1), Perceived Risk (X2) and Information Quality (X3) towards Customer Purchasing Decision (Y) on users of E-commerce. This form of research is classified as quantitative research methods with questionnaires, and survey research. According to Sugiyono (2015), quantitative research methods are research based on the philosophy of positivism to examine specific populations or samples and random sampling by collecting data using instruments, data analysis is statistical.

Population, Sample, Sampling Technique

Sugiyono (2015) states that population is a generalized area consisting of objects/subjects that have certain quantities and characteristics that are determined by researchers to study and then draw conclusions. In this research, the population of this study consisted of students from Sam Ratulangi University's Faculty of Economics and Business in Manado City. The total population are students from 2016-2020 class with total of 1771 students, the number of population obtain through unsrat.ac.id website dashboard in the academic section. Sample is a part of the population, within research sample is divided within the current population in order to find the right entity for the research. A sample is a subset of a frame where elements are selected based on a randomized process with a known probability of selection. For this research the sample will be the students of Faculty of Economic and Business UNSRAT who use Shopee App. Purposive sampling will be used in this research. According to Cresswell and Clark (2011), purposive sampling can be defined as identifying and selecting individuals or groups of individuals that are especially knowledgeable about or experienced with a phenomenon of interest.

Data Collection Techniques

To collect the research data, primary data collection was used through questionnaires. A questionnaire was used to gather information. The questionnaire is a data collection method in which the respondent is given a series of written statements to answer. With closed questionnaire questions, the questionnaire will be used as a study tool.

No	Variable	Definition		Indicator	S	
1	E-Trust (X1)	Trust is the willingness of buyers to accept weaknesses in online	1.	1.Trust on application	site	or
		transactions that based on the belief that	2.	Consistency		
		he had against the competencies and	3.	Trust on online	vendor	
		behaviors of the online sellers (Mahkota, Suyadi, and Riyadi, 2014).	4.	4. Security		
2	Perceived Risk (X2)	The uncertainty a consumer has when	1.	Uncertainty		
	~ /	buying items, mostly those that are		•		
		particularly expensive (Mitchell, 1999).		Guarantee		
			4.	Value		
3	Information Quality (X3)	With regard to the number of quality,	1.	Accurate		
		accuracy, suitability, relevance and	2.	Relevant		
		form of information about the products	3.	Understandable		
		and services offered on a site of trade	4.	Current		
		electronics (Alhasanah, Kertabudi, and				
		Riyadi, 2014).				

Operational Definition of Research Variable Table 1. Operational Definition of Variables

ISS	N 2303-1174		R. L. Y. Hongjo	<u>yo.</u>	M. Mangantar., F. V. Arie
4	Customer	Purchasing	The results of the process of interaction	1.	Decision to purchase
	Decisions (Y)		between someone's cognitive and	2.	Re-purchase
			affective attitude with environmental	3.	Re-evaluation
			factors that manifest in a real action to	4.	Willing to recommend
			buy or not to buy (Nitisusastro, 2012).		-

Source: Data Processed 2021

Validity and Reliability Test

According to Sugiyono (2015), the results of the research are valid if there is a similarity between the data collected and the data that actually occurs on the object under study. Reliability can be defined as how the data is consistent and can be accounted for in measuring something. In this research, the reliability test used Cronbach Alpha. With the Cronbach Alpha method, the measured coefficients will vary from 0 to 1.

Multiple Linear Regression Analysis

Regression analysis is used to determine the effect of the independent variables on the dependent variable. Multiple linear regression analysis is used to estimate how the state (fluctuation) of the dependent variable is, if two or more dependent variables as a predictor factor increase their value decreases (Sugiyono, 2012). The equation form of multiple linear regression is as follows:

$Y = a + \beta 1X1 + \beta 2X2 + \beta 3X3 + e$
TIME CARTINA.

Description:

20001190000	
Y	= Customer Purchasing Decision
а	= Constant
β1,β2,β3	= Regression coefficient X1, X2, X3
X1	= E-trust
X2	= Perceived Risk
X3	= Information Quality
e	= Error
	$\Xi < 12000$

RESULT AND DISCUSSION

No P

Result

Validity and Reliability Test

The purpose of validity test is to know whether the instrument is valid or not. The correlation coefficient between the indicator and the total value of all indicators is equal to and more than 0.3 ($r \ge 0.3$) and below the significance level of 5%. From the result the value of correlation index for relationship among indicators within variable independents (Trust, Perceived Risk and Information Quality) with indicators from variable dependent (Customer Purchasing Decision) are greater than 0.3 and below the significant level of 5% (0.05). Therefore, the data is valid.

Reliability test is used to check the consistency of the measurement instrument. To see whether the data is reliable or not, Alpha Cronbach test is utulized as reliability test in this research. The output of SPSS is the value of Cronbach's Alpha of 16 items used in this research is 0.775. The data is considered as reliable since the value of Cronbach's Alpha is above the minimum value which is 0.6.

	Unstandardi	zed Coefficients	Standardized Coefficients		
Model	В	Std. Error	Beta	t	Sig.
1 (Constant)	2.946	1.278		2.305	.024
Trust	.133	.114	.353	3.116	.003
Perceived Risk	.197	.060	.429	3.308	.001
Information Quality	.355	.112	.130	3.187	.002

Multiple Linear Regression Analysis Table 2. Multiple Linear Regression Analysis

Source: SPSS Output 2021

Y = 2.946 + 0.133 x1 + 0.197x2 + 0.355 x3 + e

The multiple linear regression equation cab be interpreted as follows:

- 1. Constant value of 2.946 means that in a condition of ceteris paribus, if all independent variables equal to zero, then Customer Purchasing Decision (Y) as dependent variable will be 2.946.
- 2. Trust coefficient value of 0.133 means that if there is one unit increase in Trust (X1) then the Customer Purchasing Decision (Y) will improve and increase by 0.133.
- 3. Perceived Risk coefficient value of 0.197 means that if there is one unit increase in Perceived Risk (X2) then the Customer Purchasing Decision (Y) will improve and increase by 0.197.
- 4. Information Quality coefficient value of 0.355 means that if there is one unit increase in Information Quality (X3) then the Customer Purchasing Decision (Y) will improve and increase by 0.355.

Table 3. R and R Square

Model	R	R Square	Adjusted R Square	Std. Error of the Estimate
1	.640 ^a	.410	.376	.815
o Prodictores (Constant) Trust	Demonity of Dick Ir	formation Quality	

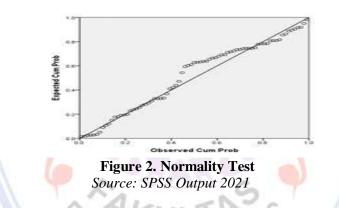
a. Predictors: (Constant), Trust, Perceived Risk, Information Quality *Source: SPSS Output (2021)*

Table 3 shows the coefficient correlation (R) is 0.640; it means there is a strong relationship between independent variables with dependent variable.

Classical Assumption Test

Normality

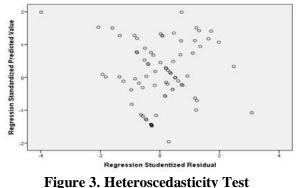
Normality test can be identified by using graph of P-P Plot. The data will distribute normally if the value of P-P Plot is near diagonal line of the graph.

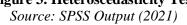


It shows that the dots are spreading near to the diagonal line and follow the direction of the diagonal line. Therefore, the normality test is accepted which means the data of this research is normally distributed.

Heteroscedasticity

Heteroscedasticity test is the assumption of regression model where models in which error terms do not all have the sae variance.





ISSN 2303-1174

It shows that the dots are spreading above and below the number zero (0) in the Y axis. This proves that there is no heteroscedasticity in this regression.

Multicollinearity

This test is done by determine the tolerance and VIF value. This value is computed by SPSS software.

Table 4. Multicollinearity Test

	Collinearity S	tatistics	
Model	Tolerance	VIF	Status
Trust	0.478	1.227	No Multicollinearity
Perceived Risk	0.501	1.526	No Multicollinearity
Information Quality	0.655	1.994	No Multicollinearity
Information Quality	0.035	1.994	No Municolli

Source: SPSS Output (2021)

If the tolerance value is>0.100 and VIF value <10, then there is no multicollinearity.

Hypothesis Testing

F-test

This test is done by comparing the F_{count} with F_{table} . If $F_{count} > F_{table}$ as confidence level of 95% ($\alpha = 0.05$), it means that the independent variables significantly affect the dependent variable.

Table 5. F-Test

	2	ANOVA	1100		
Model	Sum of Squares	Df	Mean Square	F	Sig.
Regression	32.227	2	8.057	12.144	.000 ^b
Residual	46.440	97	.663		
Total	78.667	99	- Z=		
	Regression Residual	Regression32.227Residual46.440	ModelSum of SquaresDfRegression32.2272Residual46.44097	ModelSum of SquaresDfMean SquareRegression32.22728.057Residual46.44097.663	ModelSum of SquaresDfMean SquareFRegression32.22728.05712.144Residual46.44097.663

a. Dependent Variable: Customer Purchase Decision

b. Predictors: (Constant), Trust, Perceived Risk, Information Quality *Source: SPSS Output 2021*

Table 5 shows the value of F_{count} is 12.144. The value of F_{table} is found on the F Distribution Table by determining the degree of freedom 1 (numerator) is 4 and degree of freedom 2 (denumerator) is 71 with level of significance is 0.05 ($\alpha = 0.05$) and the level of confidence is 95% then F_{table} is 2.53. The result is F_{count} (12.144) > F_{table} (2.53). Therefore, since F_{count} is greater than F_{table} , Hypothesis 1 is accepted which means the independent variables simultaneously influence the dependent variable significantly.

T-Test

This test is done by comparing t_{count} and t_{table} at the level of significance 95% ($\alpha = 0.05$). The criteria of this test is if $t_{count} \ge t_{table}$ (0.05) then H_a is accepted, otherwise if $t_{count} < t_{table}$ (0.05) then H_a is rejected.

Table 6. T-Test

Variable	t _{count}	t _{table}	Description	
Trust (x1)	3.116	1.669	Accepted	
Perceived Risk (x2)	3.187	1.669	Accepted	
Information Quality (x3)	3.308	1.669	Accepted	

Source: Data Processed (2021)

1. The value of t-count of X_1 is 3.116 with the level significant of 0.003. Since the value of $t_{count} = 3.116 > t_{table} = 1.669$ meaning that H₂ is accepted.

2. The value of t-count of X_2 is 3.187 with the level significant of 0.001. Since the value of $t_{count} = 3.187 > t_{table} = 1.669$ meaning that H_3 is accepted.

3. The value of t-count of X_3 is 3.308 with the level significant of 0.002. Since the value of $t_{count} = 3.308 > t_{table} = 1.669$ meaning that H₄ is accepted.

Discussion

E-Trust and Customer Purchasing Decision

The notion of consumer trust is all knowledge possessed by consumers and all conclusions made by consumers regarding their attributes, objects and benefits. This variable has a strong impact on the effectiveness and efficiency of relationship marketing. The hypothesis about Trust shows that it has a positive effect on the Customer Purchasing Decision, therefore hypothesis 2 is accepted. This is in-line with the findings from Iswara (2016) that stated that Trust can positively affect the users of online media, which also include e-commerce. The effect is in form of purchasing decision, the higher the trust means the chance of purchasing will increase too. This happen also to the users of Shopee app as part of e-commerce right now, e-trust is essential because trust issue within e-commerce always become a major issue for all the users. By seeing the explanation, it can be concluded that when customers have high trust toward a certain product or in this case platform, the customer purchasing decision will eventually run well. It is because customers can only trust the e-commerce platform during the transaction, when the platform in this case Shopee manage to meet the expectation, it will create increase in trust from the people.

Perceived Risk and Customer Purchasing Decision

Perceived risk is the uncertainty a consumer has when buying items, mostly those that are particularly expensive, for example, cars, houses, and computers. . The hypothesis about Perceived Risk shows that it has a positive effect on the Customer Purchasing Decision, therefore hypothesis 3 is accepted. This is in-line with the findings from Zhang and Yu (2020) that stated that Perceived Risk within e-platform can determine the outcome of people who want to purchase goods through e-commerce platform. Meaning that people who understand the risk of doing transaction through e-commerce platform have better understanding regarding the risk that might happen, thus can increase the chance of purchasing goods itself. This happens also to the users of Shopee as part of e-commerce right now, risk will eventually implement when the users of e-commerce do transaction. Risk of having the wrong products, risks of scamming, risk of purchasing goods from new vendor and more. Customer purchasing decision directly influenced by perceived risks, because in the end customer that does not have the knowledge of risks that might happen will have tendency of not doing the purchase.

Information Quality and Customer Purchasing Decision

When a customer sees that a need can be met by consuming and eating a product, they begin their quest for information. The more quality the information provided to online buyers, the higher the desire of online buyers to buy the product. With updated information, customers will find it easier to make decisions, make transactions and be easy to understand. The hypothesis about Information Quality shows that it has a positive effect on the Customer Purchasing Decision, therefore hypothesis 4 is accepted. This is in-line with the findings from Manurung and Pins (2016) that stated that information quality have significant effect toward purchasing decision, it is regarding the information which can act as measurement of users to do purchasing process. This happens also to the users of Shopee app as part of e-commerce right now, users of e-commerce need to have full information regarding the goods before doing transaction. That is why the quality of information within ecommerce can positively effects the customer purchasing decision, it is because customer will have higher tendency to purchase when the product specification met with their expectations.

CONCLUSION AND RECOMMENDATION

Conclusion

The conclusions based on this research can be formulated as follows:

- 1. The independent variables which are E-Trust, Perceived Risk and Information Quality simultaneously affect the Customer Purchasing Decision.
- 2. E-Trust as one of independent variables partially has positive effect on Customer Purchasing Decision as dependent variable.
- 3. Perceived Risk as one of independent variables partially has positive effect on Customer Purchasing Decision as dependent variable positively.
- 4. Information Quality as one of independent variable have positive effect on Customer Purchasing Decision as dependent variable partially.

ISSN 2303-1174

Recommendation

The suggestions that can be given by the researcher after doing this research are as follows:

- 1. It shows that trust act as one of the major aspect that need to be consider; meanings that improvement toward this will eventually give a great impact toward the customer purchasing decision of e-commerce users. On business perspective; the company that provide statistics regarding the customer satisfaction, in which can make the people trust the platform even more and make them want to do transaction with Shopee App.
- 2. It shows that perceived risk act as one of the major aspect that need to be consider; meanings that improvement toward this will eventually give a great impact toward the customer purchasing decision of e-commerce users. The company can provide the customers with guarantee when purchasing goods, such as giving warrantee or special prices when miscommunication happen during the shipping process. This can be done in order to minimize the perceived risk that currently exist within the users of e-commerce.
- 3. It shows that information quality act as one of the major aspect that need to be consider; meanings that improvement toward this will eventually give a great impact toward the customer purchasing decision of e-commerce users. The company need to make rules for vendors that do cooperation with the platform, the rule is regarding exposure of information. The vendors of the product need to expose the information regarding the products as much as possible in order to attract customers even more.

REFERENCES

- Alhasanah, J. U., Kertahadi., & Riyadi. (2014). Pengaruh Kegunaan, Kualitas Informasi dan Kualitas Interaksi Layanan Web E-Commerce Terhadap Keputusan Pembelian Online (Survei pada Konsumen www.getscoop.com). Jurnal Administrasi Bisnis (JAB), Vol 15, No 2. Available at: http://administrasibisnis.studentjournal.ub.ac.id/index.php/jab/article/view/633/831. Retrieved on: November 10, 2021
- Creswell, J.W., & Clark, P.V.L. (2011). *Designing and Conducting Mixed Methods Research*. 2nd Edition. Sage Publications, Los Angeles.
- Engel, J.F., Blackwell, R.D., & Miniard, P.W. (1995). *Consumer Behavior*. 6th Edition. Dryden Press, Chicago, New York
- Gao, J., Zhang, C., Wang, K., Ba, S. (2012). Understanding Online Purchase Decision Making: The Effects of Unconscious Thought, Information Quality, and Information Quantity. Available at https://deliverypdf.ssrn.com/delivery.php?ID=4251241151120241210201170300111220640520510400 11030092064113076119080096025101107118097012061055040113125092112106099016106109051 02204903704501406506502902912308805600804903111700409402610611206706606707610508611 4099026027075106007072085100071015100&EXT=pdf&INDEX=TRUE. Retrieved on: October 25, 2021

Kotler, P., & Armstrong, G. (2008). Principles of Marketing. Pearson Prentice Hall

- Mahkota, A. P., Suyadi, I., & Riyadi. (2014). Pengaruh Kepercayaan dan Kenyamanan Terhadap Keputusan Pembelian Online (Studi Pada Pelanggan Website Ride Inc). Jurnal Administrasi Bisnis (JAB), 8(2), 1-7. http://administrasibisnis.studentjournal.ub.ac.id/index.php/jab/article/view/359/554. Retrieved on: September 12, 2021
- Manurung, S. P., & Pins, K. (2016). Analyzing the Influence of Trust, Information Quality, and Perceived Ease of Use on Purchasing Decision Online. *4th Gadjah Mada International Conference on Economics and Business: Research, Production, and Business Model Trilemma in the ASEAN Economic Community*, Vol. 4, 146-16. Gadjah Mada University. Available at: <a href="https://www.researchgate.net/profile/Nopriadi-Saputra/publication/331644629_Inquiring_the_Best-Fit_Model_of_Work_Engagement_for_Digital_Talent_in_the_Palm_Oil_Industry/links/5c85b89b4585_15831f9aa6bb/Inquiring-the-Best-Fit-Model-of-Work-Engagement-for-Digital-Talent-in-the-Palm-Oil_Industry.pdf#page=159. Retrieved on: November 10, 2021

R. L. Y. Hongiovo., M. Mangantar., F. V. Arie

ISSN 2303-1174 Mitchell, V. (1999). Consumer Perceived Risk: Conceptualizations and Models. European Journal of Marketing, Vol. 33. No. 1/2,163-195. Available at: https://www.researchgate.net/publication/235278014_Consumer_Perceived_Risk_Conceptualisations_a nd Models. Retrieved on: November 10, 2021

Mowen, J., & Minor. M. (2002). Perilaku Konsumen. Jakarta: Erlangga

- Nitisusastro, M. (2012). Perilaku Konsumen dalam Perspektif Kewirausahaan. Bandung: Alfabeta
- Sugiyono. (2015). Metode Penelitian Kuantitatif, Kualitatif, dan R&D. Bandung: Alfabeta
- Swara, D. (2016). Pengaruh Kepercayaan, Kemudahan, Kualitas Informasi, dan Persepsi Risiko terhadap Keputusan Pembelian (Studi Kasus pada Pengguna Media Sosial Instragram di Kota Yogyakarta). Skripsi, Fakultas Ekonomi. Available at: https://eprints.uny.ac.id/42586/. Retrieved on: December 1, 2021
- Twin, A. (2021). Marketing. Investopedia. Available at: https://www.investopedia.com/terms/m/marketing.asp. Retrieved on: November 22, 2021
- Zhang, X., & Yu, X. (2020). The Impact of Perceived Risk on Consumers' Cross-Platform Buying Behavior. Frontiers Psychology. 11. 1-13. Available in at: https://www.researchgate.net/publication/346480406 The Impact of Perceived Risk on Consumers' Cross-Platform_Buying_Behavior. Retrieved on: November 10, 2021

